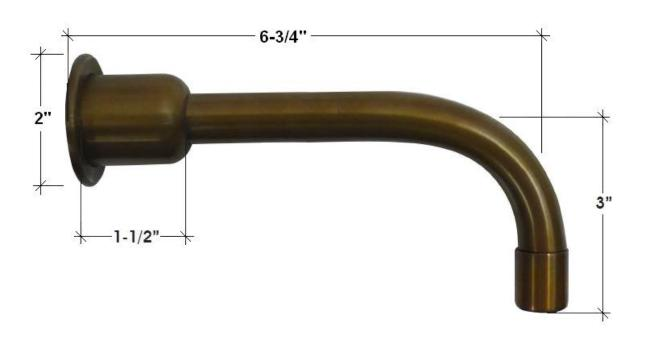

SONOMA SONOMA FORGE


PRODUCT SPECIFICATIONS

Wherever Tub Filler with #7 Spout WE-RTF-WM-7

Jan 2014







- ADA Compliant
- Offset and Cross handles available
- Custom sizes and finishes available

Connection	1/2"
Valve	1/2" Ceramic
GPM	8-12